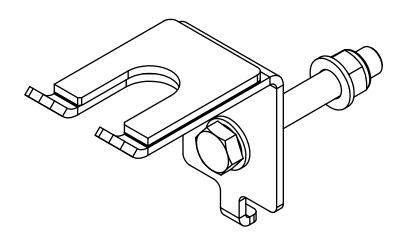
### ELEIKO PRESTERA HANGING BAR STORAGE

Art.no. 2001352





### READ BEFORE INSTALLATION AND USE

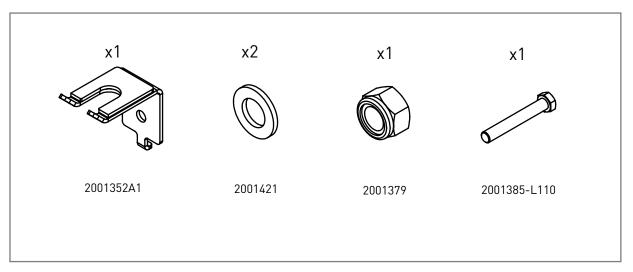
Install and use this equipment in a place where access and supervision are specifically controlled by the owner.

#### SAFETY INSTRUCTIONS

It is the responsibility of the purchaser of ELEIKO products to instruct all users and supervising personnel on proper usage of the equipment.

- 1. All included warnings (labels) and instructions MUST be read before the use of any Eleiko equipment. Only use the equipment as it is intended.
- 2. A user MUST get a medical examination and proper instructions before using any Eleiko equipment.
- 3. DO NOT let anyone, under any circumstances, use equipment that appears to be damaged. Do not try to repair any equipment before consulting an Eleiko technician.
- 4. DO NOT replace components of Eleiko equipment with other, none Eleiko, equipment (magnetic safety pin, frames, bars etc.). Do not improvise! If there are any doubts, consult an Eleiko representative prior to any intervention.
- 5. DO NOT overload the equipment and DO NOT try to exceed personal strength levels.
- 6. Children under the age of 14 must be supervised by an adult.
- 7. DO NOT remove any safety labels from the Eleiko equipment. Eleiko is not responsible if a label is removed. Replace damaged labels immediately.
- 8. Eleiko packaging for products can be made of wood. Be aware of splinters! You MUST use protective gloves and proper work wear.
- 9. Eleiko packaging material could be a risk when handling. Be aware of crushing! You MUST use work wear including protective gloves and hard shoes.

### LIST OF COMPONENTS

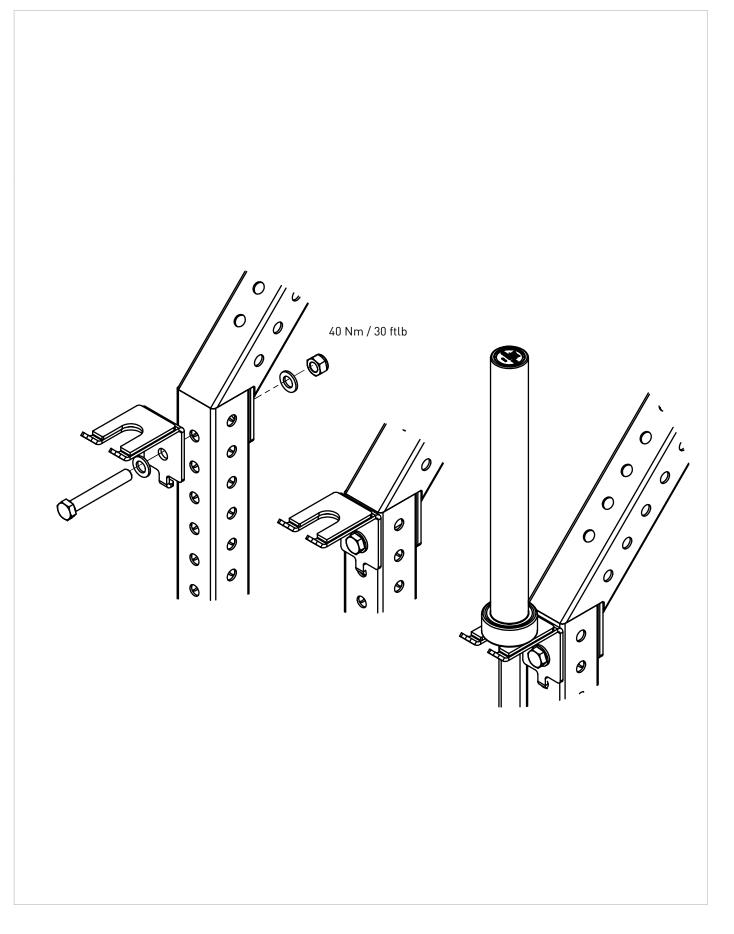


#### TOOLS NEEDED You need the following tools to assemble the equipment.



NOTE: Do not use electric power tools for assembly.

# ASSEMBLY INSTRUCTIONS



## USER GUIDE

#### PURPOSE

Bar holder holds one bar in a vertical position.

#### GENERAL INSTRUCTIONS FOR USE

- 1. Place the bar gently in the bar holder.
- 2. Make sure bar is secured in barholder before you let it go.

#### PRODUCT SPECIFICATION

Max weight	20 kg / 44 lbs
Product weight	0,5 kg / 1.1 lbs
Dimensions (L x W x H)	227 x 70 x 115 mm 9 x 2.8 x 4.6"

## CARE AND MAINTENANCE

#### PREVENTIVE MAINTENANCE AND INSPECTIONS

NOTE: The safety level of the equipment can only be maintained if it is examined regularly for damage and wear.

Regularly:

- $\cdot$  Clean surfaces on the product from dust and dirt.
- · Check that all bolts between parts are properly tightened, according to recommendations.
- · Check equipment for sharp edges. Replace parts with sharp edges.

See also www.eleiko.com.

#### SPARE PARTS AND SERVICE

Contact Eleiko for spare parts and service:

Eleiko Group AB | Klastorpsvägen 18 | SE-302 62 HALMSTAD | Sweden E-mail: info@eleiko.com | Phone: +46 35 17 70 70

#### WARRANTY

All products manufactured by ELEIKO are warranted to the original purchaser to be free from defects in workmanship and / or materials under normal use or service as follows:

· 10 years on structural frame welds (NOT on moving parts)

Normal wear and tear do not fall under the 10-year warranty.